

Notice for TAIYO YUDEN Products

Please read this notice before using the TAIYO YUDEN products.

? REMINDERS

Product Information in this Catalog

Product information in this catalog is as of March 2023. All of the contents specified herein and production status of the products listed in this catalog are subject to change without notice due to technical improvement of our products, etc. Therefore, please check for the latest information carefully before practical application or use of our products.

Please note that TAIYO YUDEN shall not be in any way responsible for any damages and defects in products or equipment incorporating our products, which are caused under the conditions other than those specified in this catalog or individual product specification sheets.

Approval of Product Specifications

Please contact TAIYO YUDEN for further details of product specifications as the individual product specification sheets are available. When using our products, please be sure to approve our product specifications or make a written agreement on the product specification with TAIYO YUDEN in advance.

Pre-Evaluation in the Actual Equipment and Conditions

Please conduct validation and verification of our products in actual conditions of mounting and operating environment before using our products.

Limited Application

1. Equipment Intended for Use

The products listed in this catalog are intended for general-purpose and standard use in general electronic equipment for consumer (e.g., AV equipment, OA equipment, home electric appliances, office equipment, information and communication equipment including, without limitation, mobile phone, and PC) and other equipment specified in this catalog or the individual product specification sheets, or the equipment approved separately by TAIYO YUDEN.

TAIYO YUDEN has the product series intended for use in the following equipment. Therefore, when using our products for these equipment, please check available applications specified in this catalog or the individual product specification sheets and use the corresponding products.

Application	Product Series		Quality Grade*3
Application	Equipment *1	Category (Part Number Code *2)	Quality Grade 9
Automotive	Automotive Electronic Equipment (POWERTRAIN, SAFETY)	А	1
Adiomotive	Automotive Electronic Equipment (BODY & CHASSIS, INFOTAINMENT)	С	2
Industrial	Telecommunications Infrastructure and Industrial Equipment	В	2
Medical	Medical Devices classified as GHTF Class C (Japan Class III)	M	2
iviedicai	Medical Devices classified as GHTF Classes A or B (Japan Classes I or II)	L	3
Consumer	General Electronic Equipment	S	3
Consumer	Only for Mobile Devices *4	E	4

^{*}Notes:1. Based on the general specifications required for electronic components for such equipment, which are recognized by TAIYO YUDEN, the use of each product series for the equipment is recommended. Please be sure to contact TAIYO YUDEN before using our products for equipment other than those covered by the product series.

^{2.} On each of our part number, the 2nd code from the left is a code indicating the "Category" as shown in the above table. For details, please check the explanatory materials regarding the part numbering system of each of our products.

^{3.} Each product series is assigned a "Quality Grade" from 1 to 4 in order of higher quality. Please do not incorporate a product into any equipment with a higher Quality Grade than the Quality Grade of such product without the prior written consent of TAIYO YUDEN.

^{4.} The applications covered by this product series are limited to mobile devices (smartphone, tablet PC, smartwatch, handheld game console, etc.) among general electronic equipment for consumer. The design, specifications and operating environment, etc. differ from those of the product series for "General Electronic Equipment" (Category: S), so please check the individual product specification sheets for details. The product series for "General Electronic Equipment" (Category: S) can also be used for mobile devices.

[▶] This catalog contains the typical specification only due to the limitation of space. When you consider the purchase of our products, please check our product specification sheets. For details of each product (characteristics graph, reliability information, precautions for use, and so on), see our website (http://www.ty-top.com/).

2. Equipment Requiring Inquiry

Please be sure to contact TAIYO YUDEN for further information before using the products listed in this catalog for the following equipment (excluding intended equipment as specified in this catalog or the individual product specification sheets) which may cause loss of human life, bodily injury, serious property damage and/or serious public impact due to a failure or defect of the products and/or malfunction attributed thereto.

- (1) Transportation equipment (automotive powertrain control system, train control system, and ship control system, etc.)
- (2) Traffic signal equipment
- (3) Disaster prevention equipment, crime prevention equipment
- (4) Medical devices classified as GHTF Class C (Japan Class III)
- (5) Highly public information network equipment, data-processing equipment (telephone exchange, and base station, etc.)
- (6) Any other equipment requiring high levels of quality and/or reliability equal to the equipment listed above

3. Equipment Prohibited for Use

Please do not incorporate our products into the following equipment requiring extremely high levels of safety and/or reliability.

- (1) Aerospace equipment (artificial satellite, rocket, etc.)
- (2) Aviation equipment *1
- (3) Medical devices classified as GHTF Class D (Japan Class IV), implantable medical devices *2
- (4) Power generation control equipment (nuclear power, hydroelectric power, thermal power plant control system, etc.)
- (5) Undersea equipment (submarine repeating equipment, etc.)
- (6) Military equipment
- (7) Any other equipment requiring extremely high levels of safety and/or reliability equal to the equipment listed above
- *Notes:1. There is a possibility that our products can be used only for aviation equipment that does not directly affect the safe operation of aircraft (e.g., in-flight entertainment, cabin light, electric seat, cooking equipment) if such use meets requirements specified separately by TAIYO YUDEN. Please be sure to contact TAIYO YUDEN for further information before using our products for such aviation equipment.
 - 2. Implantable medical devices contain not only internal unit which is implanted in a body, but also external unit which is connected to the internal unit.

4. Limitation of Liability

Please note that unless you obtain prior written consent of TAIYO YUDEN, TAIYO YUDEN shall not be in any way responsible for any damages incurred by you or third parties arising from use of the products listed in this catalog for any equipment that is not intended for use by TAIYO YUDEN, or any equipment requiring inquiry to TAIYO YUDEN or prohibited for use by TAIYO YUDEN as described above.

Safety Design

When using our products for high safety and/or reliability-required equipment or circuits, please fully perform safety and/or reliability evaluation. In addition, please install (i) systems equipped with a protection circuit and a protection device and/or (ii) systems equipped with a redundant circuit or other system to prevent an unsafe status in the event of a single fault for a failsafe design to ensure safety.

Intellectual Property Rights

Information contained in this catalog is intended to convey examples of typical performances and/or applications of our products and is not intended to make any warranty with respect to the intellectual property rights or any other related rights of TAIYO YUDEN or any third parties nor grant any license under such rights.

Limited Warranty

Please note that the scope of warranty for our products is limited to the delivered our products themselves conforming to the product specifications specified in the individual product specification sheets, and TAIYO YUDEN shall not be in any way responsible for any damages resulting from a failure or defect in our products. Notwithstanding the foregoing, if there is a written agreement (e.g., supply and purchase agreement, quality assurance agreement) signed by TAIYO YUDEN and your company, TAIYO YUDEN will warrant our products in accordance with such agreement, provided, however, that our products shall be used for general-purpose and standard use in the equipment specified in this catalog or the individual product specification sheets.

■ TAIYO YUDEN's Official Sales Channel

The contents of this catalog are applicable to our products which are purchased from our sales offices or authorized distributors (hereinafter "TAIYO YUDEN's official sales channel"). Please note that the contents of this catalog are not applicable to our products purchased from any seller other than TAIYO YUDEN's official sales channel.

Caution for Export

Some of our products listed in this catalog may require specific procedures for export according to "U.S. Export Administration Regulations", "Foreign Exchange and Foreign Trade Control Law" of Japan, and other applicable regulations. Should you have any questions on this matter, please contact our sales staff.


2023

[▶] This catalog contains the typical specification only due to the limitation of space. When you consider the purchase of our products, please check our product specification sheets. For details of each product (characteristics graph, reliability information, precautions for use, and so on), see our website (http://www.ty-top.com/).

Chip Antennas for General Electronic Equipment for Consumer

REFLOW

■PART NUMBER



1)Series

Code (1)(2)(3)(4)	
TSA3	Chip antenna for General Electronic Equipment for Consumer, Dual type
TSA5	Chip antenna for General Electronic Equipment for Consumer, Monopole type
TSA6	Chip antenna for General Electronic Equipment for Consumer, Inverted F type

(1) Product Group

Code	
Т	Ceramic RF Device

(2) Category

Code	Recommended equipment	Quality Grade
S	General Electronic Equipment for Consumer	3

(3) Type

Code	
Α	Antenna

(4) Features, Characteristics

() ,	
Code	
3	Dual type
5	Monopole type
6	Inverted F type

②Series name

Code	Series name
N	Standard

③Dimensions(case size)

Code	Dimensions(case size)[mm]
18	1.6 × 0.8
A2	3.2 × 1.6
A4	10.0 × 4.0
A6	8.0 × 6.0

4 Thickness

Code	Thickness[mm]
D	0.65max
K	0.5±0.1
L	1.0±0.3

(5) Frequency

©		
	Code (example)	Frequency[MHz]
	1G57	1574.397~1576.443
	2G45	2400~2500
	5G55	3100~8000

1.Describe Center Frequency

2.Lower Frequency for Dual band

Code	Electrode type
Ν	External electrode

7Internal Code

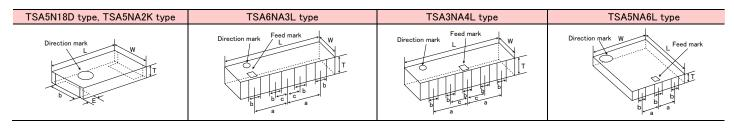
Packaging

/·gg	
Code	Packaging
Т	Taping

9Internal Code

This catalog contains the typical specification only due to the limitation of space. When you consider the purchase of our products, please check our specification. For details of each product (characteristics graph, reliability information, precautions for use, and so on), see our Web site (http://www.tv-top.com/).

■EXTERNAL DIMENSIONS / STANDARD QUANTITY



Туре	L	W	Т	E	а	b	С	Standard quantity[pcs]
TSA5N18D	1.6±0.1	0.8±0.1	0.65max	0.3 ± 0.1	_	0.6±0.1	_	5000
TSA5NA2K	3.2±0.15	1.6±0.15	0.5±0.1	0.5±0.2	-	1.0min.	-	3000
TSA6NA4L	10.0±0.3	4.0±0.3	1.0±0.3	-	2.5±0.3	1.0±0.3	1.0±0.3	2000
TSA3NA4L	10.0±0.3	4.0±0.3	1.0±0.3	-	3.0±0.3	0.8±0.3	1.5±0.3	2000
TSA5NA6L	8.0±0.3	6.0±0.3	1.0±0.3	-	1.8±0.2	1.0±0.3	-	1000

Unit:mm

■PART NUMBER

Applications	New part number	Old part number (for reference)	External dimensions(L×W×T) [mm]	Center frequency [MHz]
GPS	TSA5NA2K1G57NS001T	AH 316M157501-T	3.2 × 1.6 × 0.5	1575
W-LAN(2.4GHz)	TSA5N18D2G45NV001T	AH 168M245001-T	$1.68 \times 0.8 \times 0.65$ max.	2450
<i>Bluetooth</i> ®	TSA5NA2K2G45NS001T	AH 316M245001-T	$3.2 \times 1.6 \times 0.5$	2450
ZigBee	TSA6NA4L2G45NS0S1T	AH 104F2450S1-T	10.0 × 4.0 × 1.0	2450
W-LAN(2.4GHz/5GHz)	TSA3NA4L2G45NS0D1T	AH 104N2450D1-T	10.0 × 4.0 × 1.0	2450/5400
UWB & WiMAX(3.5GHz)	TSA5NA6L5G55NS003T	AH 086M555003-T	$8.0 \times 6.0 \times 1.0$	5550

This catalog contains the typical specification only due to the limitation of space. When you consider the purchase of our products, please check our specification. For details of each product (characteristics graph, reliability information, precautions for use, and so on), see our Web site (http://www.ty-top.com/).

+x

+Y

Vertical

poiarization

- Horizontal

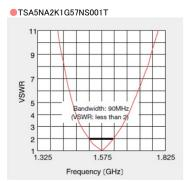
Vertical polarization Horizontal polarization

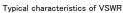
Horizontal

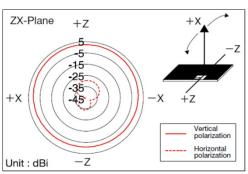
poiarization

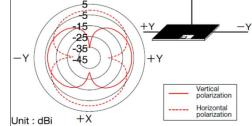
■ ELECTRICAL CHARACTERISTICS / TYPICAL CHARACTERISTICS

Typical characteristics on TAIYO YUDEN evaluation board









-X

+X

-5

15

-25

-35

45

+X

15

15

-25

-35.

XY-Plane

XY-Plane

Unit: dBi

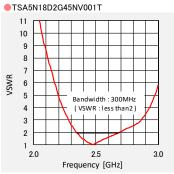
XY-Plane

Unit: dBi

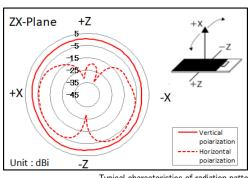
XY-Plane

-x

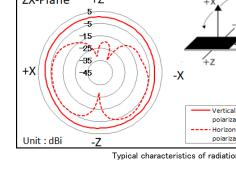
Typical characteristics of radiation pattern (@1.575GHz)



Typical characteristics of VSWR

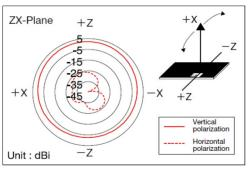


Typical characteristics of radiation pattern (@2.45GHz)

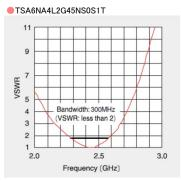


TSA5NA2K2G45NS001T VSWR Bandwidth: 190MHz VSWR: less th Frequency (GHz)

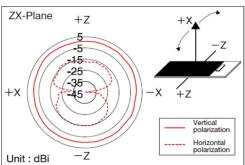
Typical characteristics of VSWR



Typical characteristics of radiation pattern (@2.45GHz)



Typical characteristics of VSWR

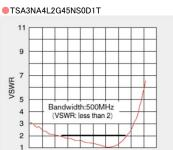




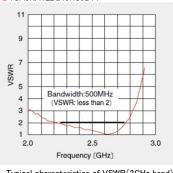
Finis catalog contains the typical specification only due to the limitation of space. When you consider the purchase of our products, please check our specification. For details of each product (characteristics graph, reliability information, precautions for use, and so on), see our Web site (http://www.ty-top.com/)


■ ELECTRICAL CHARACTERISTICS / TYPICAL CHARACTERISTICS

Typical characteristics on TAIYO YUDEN evaluation board



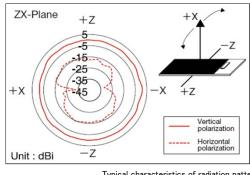


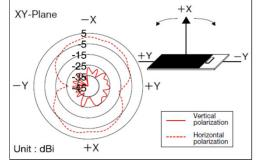




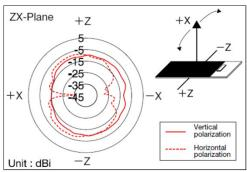
Frequency (GHz) Typical characteristics of VSWR(5GHz band)

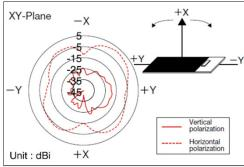
5.4



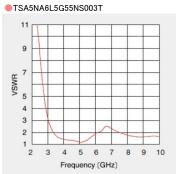


Typical characteristics of radiation pattern (@2.45GHz)

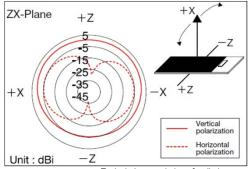


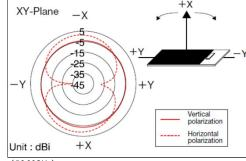


Typical characteristics of radiation pattern (@5.25GHz)



Typical characteristics of VSWR





Typical characteristics of radiation pattern (@3.96GHz)

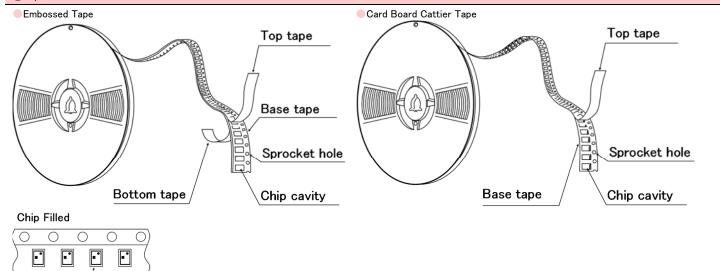
Finis catalog contains the typical specification only due to the limitation of space. When you consider the purchase of our products, please check our specification. For details of each product (characteristics graph, reliability information, precautions for use, and so on), see our Web site (http://www.ty-top.com/)

PACKAGING

1 Minimum Quantity

T	Standard Quantity (pcs)		
Туре	Embossed Tape		
A4	2000		
A2	3000		
A6	1000		
18	5000		

②Tape Material

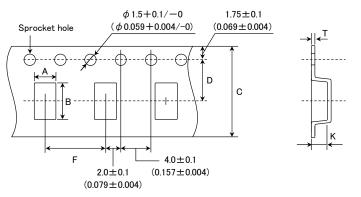


3Taping Dimensions

Chip

Embossed Tape

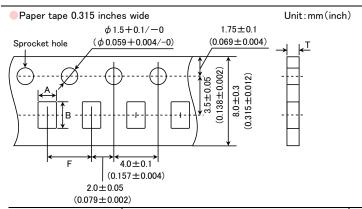




Turna	Chip Cavity		Tape Width		Insertion Pitch	Tape Thickness max.	
Туре	Α	В	С	D	F	K	Т
A2	1.9±0.2	3.5±0.2	8±0.2	3.5±0.1	4±0.1	0.85	0.3
AZ	(0.075 ± 0.008)	(0.138 ± 0.008)	(0.315 ± 0.008)	(0.138 ± 0.004)	(0.157 ± 0.004)	(0.033)	(0.012)
A4	4.35±0.2	10.35±0.2	24±0.3	11.5±0.1	8±0.1	1.45	0.3
A4	(0.171 ± 0.008)	(0.407 ± 0.008)	(0.945 ± 0.012)	(0.435 ± 0.004)	(0.315 ± 0.004)	(0.061)	(0.012)
A6	6.25±0.2	8.26±0.2	16±0.3	7.5±0.1	12±0.1	1.3	0.3
Au	(0.246 ± 0.008)	(0.325 ± 0.008)	(0.630 ± 0.012)	(0.296 ± 0.004)	(0.473 ± 0.004)	(0.051)	(0.012)

Unit:mm (inch)

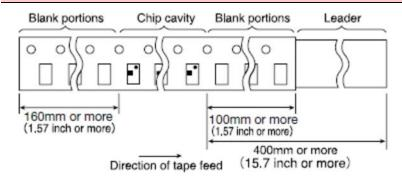
This catalog contains the typical specification only due to the limitation of space. When you consider the purchase of our products, please check our specification. For details of each product (characteristics graph, reliability information, precautions for use, and so on), see our Web site (http://www.ty-top.com/).



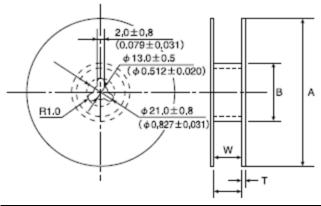
T	Chip o	cavity	Insertion Pitch	Tape Thickness max.
Туре	Α	В	F	Т
10	0.95 ± 0.05	1.80±0.05	4.0±0.1	0.80
18	(0.037 ± 0.002)	(0.071 ± 0.002)	(0.157 ± 0.004)	(0.031)

Unit:mm(inch)

4 Leader and Blank Portion



⑤Reel size

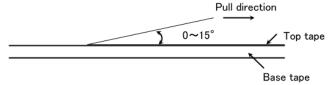


Туре	Α	В	W	Т	
18. A2	178±2.0	50 min.	10.0±1.5	3.0 max.	
10, AZ	(7.0 ± 0.08)	(2.0 min.)	(0.394 ± 0.06)	(0.12 max.)	
A4	330±2.0	100±1.0	25.5±1.0	3.0 max.	
	(13.0 ± 0.08)	(3.94 ± 0.04)	(1.0 ± 0.04)	(0.12 max.)	
A C	330±2.0	100±1.0	17.0±1.0	2.5 max.	
A6	(13.0 ± 0.08)	(3.94 ± 0.04)	(0.67 ± 0.04)	(0.1 max.)	

Unit:mm(inch)

6Top Tape Strength

The top tape requires a peel-off force of $0.1 \sim 0.7 N$ in the direction of the arrow as illustrated below.



This catalog contains the typical specification only due to the limitation of space. When you consider the purchase of our products, please check our specification. For details of each product (characteristics graph, reliability information, precautions for use, and so on), see our Web site (http://www.ty-top.com/).

Chip Antennas for General Electronic Equipment for Consumer

■RELIABILITY DATA

1. Operating Temp						
Specified Value	_40~+85°C					
2. Storage Temper	vatura Panga					
Specified Value	-40~+85°C					
Test Methods and Remarks	in the second of the second					
3. Solderability						
Specified Value	At least 75% of immersed terminal surface is covered by new solder.					
	Solder temperature : 240±5°C					
Test Methods	Duration : 3±1 sec.					
and Remarks	Preconditioning : Preheating at 150°C after immersion into flux.					
4. Thermal Shock						
Specified Value	Shall satisfy required VSWR value of individual specifications for each item.					
Test Methods and Remarks	1 hour of recovery after 10 times of 30min.immersion alternately at -40° C and 85°C of temperature, followed by evaluating electrical characteristics.					
5. High Temperatu	re Storage Test					
Specified Value	Shall satisfy required VSWR value of individual specifications for each item.					
Test Methods and Remarks	1 hour of recovery under standard condition after 96 hours recovery with 85°C of temperature, followed by evaluating electrical characteristics.					
6. Low Temperatu	re Storage Test					
Specified Value	Shall satisfy required VSWR value of individual specifications for each item.					
Test Methods and Remarks	1 hour of recovery under standard condition after 96 hours recovery with -40° C of temperature, followed by evaluating electrical characteristics.					
7. Humidity Storag	re Test					
Specified Value	Shall satisfy required VSWR value of individual specifications for each item.					
Test Methods and Remarks	1 hour of recovery under standard condition after 96 hours recovery with 60°C of temperature, 90~95% relative humidity followed by evaluating electrical characteristics.					
	•					
8. Resistance to R	deflow					
Specified Value	Shall satisfy required VSWR value of individual specifications for each item.					
Test Methods and Remarks	Two times of reflow soldering by recommended profile attached, followed by evaluating electrical characteristics.					

[►] This catalog contains the typical specification only due to the limitation of space. When you consider the purchase of our products, please check our specification. For details of each product (characteristics graph, reliability information, precautions for use, and so on), see our Web site (http://www.ty-top.com/).

PRECAUTIONS

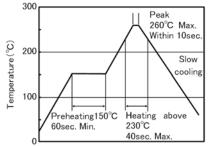
1. PCB Design **♦**Land pattern design Precautions Please do not arrange the surface and inside layer pattern near the antenna mounting area. ♦Land pattern design(Land pattern dimension examples and recommended antenna land pattern) TSA5N18D TSA5NA2K 0.5 Unit: mm 50Ω input Land for Matching cir (1005 chip) Land for GND terminal 50Ω Input Technical Land for Input terminal Considerations Land for NC terminal TSA6NA4L TSA3NA4L TSA5NA6L 0.9 2.1 0.9 2.1 0.9 6.8 11 ---Unit: mm GND : Unit: mm 50Ω input 50Ω input Land for input terminal 50Ω input Land for input terminal Land for GND terminal Land for input term Land for NC terminal Land for NC terminal Land for NC terminal



◆Conditions of Reflow soldering (for reference)

• Pb Free Reflow Profile





- Assured to be reflow soldering for 2 times.

Note: The above profiles are the maximum allowable soldering condition, therefore these profiles are not always recommended.

This catalog contains the typical specification only due to the limitation of space. When you consider the purchase of our products, please check our specification. For details of each product (characteristics graph, reliability information, precautions for use, and so on), see our Web site (http://www.ty-top.com/).

3. Storage Conditions

Precautions

- ◆Storage conditions
- 1. The Products must not be used in the following environments:
 - exposure to special gases such as (C12, NH3, SOx, NOx)
 - exposure to volatile gas or inflammable gas
 - exposure to a lot of dust
 - exposure to water or condensation
 - exposure to direct sunlight or freezing
- 2. The Products should be kept in the following conditions :
 - Temperature : $-10\sim +40^{\circ}$ C
 - Humidity: 15~85%RH max.
- 3. The products should be used within 6 months after delivery. In case of storage over 6 months, solderability shall be checked before actual usage.
- Please contact our offices for further details of specifications.
 - All of the standard values listed here are subject to change without notice due to technical improvements.
 - Therefore, please check the specifications carefully before use.

This catalog contains the typical specification only due to the limitation of space. When you consider the purchase of our products, please check our specification. For details of each product (characteristics graph, reliability information, precautions for use, and so on), see our Web site (http://www.ty-top.com/).